Workbooks available in this series:

- Home Language Grades 1 6 (In all official languages)
- Mathematics Grades 1 3 (In all official languages)
- Mathematics Grades 4 9 (In English and Afrikaans)
- Lifeskills Grades 1 3 (In all official languages)
- First Additional Language Grades 1 2 (In all official languages)
- First Additional Language Grades 3 6 (In English)



(

FIRST ADDITIONAL LANGUAGE - ENGLISH **GRADE 1 - TERM 1 - 2**


ISBN 978-1-4315-0194-6

8th Edition

THIS BOOK MAY NOT BE SOLD.







FAL Gr1 Bk1 Cover 4mm English spine.indd 2-3



Mrs Angie Motshekga, Minister of Basic Education



Mr Enver Surty, Deputy Minister of Basic Education

This workbook for English First Additional Language (FAL) is the newest addition to the Department of Basic Education's Rainbow Workbook Series. The English First Additional Language books are an important enhancement of the series and support the Department's approach to additive bilingualism.

Many children start using their additional language, English, as the Language of Learning and Teaching (LoLT) in Grade 4. The switch from learning in their home language to learning in a second language means that children have to reach a high level of competence in English by the end of Grade 3 so that they are able to read and write well in English in Grade 4. The Rainbow Workbooks, in the eleven official languages from Grade 1 to Grade 6, help develop a strong literacy foundation upon which children can build in acquiring an additional language. The new FAL workbooks start by constructing a sturdy oral foundation in Grade 1 to enable learners to read and write in English in Grades 2 and 3, and thereafter.

However, the school curriculum makes particular language demands, requiring learners to use a special style of language for learning purposes — for reading school texts, writing academic texts, listening to teachers and taking notes, doing group work, using charts and graphs, writing exams, and so on. We have attempted therefore to develop the learners' understanding and use of academic language (their Cognitive Academic Language Proficiency) so they are able to use the specialised language they will need when they use English to learn their other subjects.

We have built in many methods and techniques to help learners acquire the skills they need in the foundation and intermediate phases. We hope that teachers will use these as a springboard for innovation in their teaching of English. We hope also that the children will have as much joy in working through these workbooks as we had in preparing them.

We wish you well as you proceed to develop the language skills of your learners so that they learn English well enough to use it to learn their other subjects.



Published by the Department of Basic Education

ISBN 978-1-4315-0194-6

This book may not be sold



Let us all unite and celebrate together The victories won for our liberation Let us dedicate ourselves to rise together

O Sons and Daughters of Africa Let us make Africa the Tree of Life

Let us all unite and sing together To uphold the bonds that frame our desting Let us dedicate ourselves to fight together For lasting peace and justice on earth

O Sons and Daughters of Africa Let us make Africa the Tree of Life

Let us all unite and toil together To give the best we have to Africa The cradle of mankind and fount of culture Our pride and hope at break of dawn

O Sons and Daughters of Africa



To defend our liberty and unity

Flesh of the Sun and Flesh of the Sky

Flesh of the Sun and Flesh of the Sky

Flesh of the Sun and Flesh of the Sky Let us make Africa the Tree of Life

Life can be difficult sometimes, if you need someone to talk to



Childline Hotline: 08000 55 555



LoveLife Free Plz Cal Me 083 323 1023



SADAG Suicide Crisis Line 0800 567 567/ 0800 212 223 or SMS 31393

Substance Abuse Line 0800 12 13 14 or SMS 32312

PLEASE

CONTACT



Theme 1: All about me Term 1: weeks 1-5

1 Hello, what's your name?

Reading: Incidental Listening & speaking: Talk about the picture

Practise greetings and introductions Foreground/background: Paste the stickers in the correct spaces.

2 My body

Writing: Draw a picture of yourself Speaking: Say the name of the number Name the body parts Reading: Incidental Sing: Heads and shoulders Draw the body Writing: Name

3 How I look

Drawing: Body parts Sing: Two eyes Writing: Name Writing and gender recognition: Boy and girl

Simon says... different actions

4 My birthday

Listening & speaking: Counting to 10 Foreground & background: Paste in stickers

5 How old are you?

Reading: Incidental Counting and number recognition My name is ... I am ... years old. Writing: Fill in name and age Asks 'what' questions The birthday train



Theme 2: Me at home Term 1: weeks 1-5

6 Family

Speaking: Discuss the picture Vocabulary: Naming family members and household items Reading: Incidental Pastes in stickers to build vocabulary about the family

My family

Writing: Draw a picture of your family Naming family members. Asking 'who is?' questions. Sentence construction 'This is my ...'

8 At home

Speaking: Using 'Where is the ...' Vocabulary: Pastes in stickers to learn words about a household and household chores

9 I am clean

Speaking: Using 'this is' Vocabulary: Pasting stickers to build vocabulary about cleanliness

10) I wash myself

Writing: Sequencing pictures to tell Using the continuous tense 'I am brushing my teeth' Drawing how you keep yourself clean

Match word cards with sentences

Theme 3: Colours and clothes Term 1: weeks 6-10

11 Clothes

Listen & speak: Discussion about what children are wearing Vocabulary: Names of clothes, and Paste stickers in the correct spaces.

12) What colour is it?

Speaking: Naming the colours Asking and answering colour questions

13 Colours and clothes

Writing: Count the clothes and circle the correct colour Sing: Balloons are red, balloons are Writing: Draw and colour picture

28

(

14) Whos's clothes is it

Reading: Incidental Pastes in stickers to build vocabulary about the family

15 Buying clothes

18

Vocabulary: Paste in stickers to learn words about buying clothing Speaking: Play shop Writing: Colour picture by number

Draw your favourite item of clothing



Theme 4: Me at school

16 Arriving at school

Vocabulary: Paste in stickers to build vocabulary transport Reading: Labels and sentences Speaking: Talks about the picture How do you get to school?

17 How I get to school

Language: Forms questions 'How do you ...' 'I come to school by ... Sing: The wheels of the bus go round and round

18 Road Safety

Speaking about road safety Paste in stickers to build vocabulary about the road signs. Reading: Labels and sentences Writing: Draw a picture and write a caption

Colour in robot in the correct colours.

19 Crossing the road

Speaking: Discusses road signs and identifies shapes. Laterality: Practise looking left and right

Term 1: weeks 6–10

(20) Getting ready for school

Speaking about pictures - how to get ready for school. Writing: A maze activity

Speaking about going to school.











ii

Theme 5: Me in the classroom Term 2: weeks 1-5

(21) What I do in class

Vocabulary: Paste in stickers to build vocabulary about school and classroom activities
Speaking: Using present continuous tense. 'He/she is reading.'

22 My school bag

Listen & speak: Discussion about what we carry in a school bag Vocabulary: Name school stationery Reading: Labels and sentences

23 Jabo's bag

Listen & speak: Sequences picture to tell the story
Vocabulary: Name school stationery
Language: This is my ...
Reading: Labels and sentences
Writing: I can ...

24 Days of the week

Listen & speak: Discussion about the days of the week

25 Day and night

Listen & speak: Discussion about what we do at different times of the day Writing: drawings for what we do on various days of the week







Theme 6: My friends and I Term 2: weeks 1-5

(26) I like to play with my friends

Vocabulary: Paste in stickers to build vocabulary about games and sport Language: Sentence construction 'He/ she is ___ing ...'

27 The games we play

Write a caption
Speaking: 'Do you like? I like ... I don't like ...
Writing: Match equipment with sports

Writing: Draw a picture of your favourite

Writing: Match equipment with sports Sing: Two eyes, two ears Language: I can ... I can't ...

28 Sport

Vocabulary: Paste in stickers to build vocabulary about games and sport

(29) Let's practise

Language: Use sequenced pictures to tell a story in the present tense Writing: Track and trace activity Draw pictures to show meaning Speaking: I wake up ... I dress ...

30 Let's practise

Vocabulary: Emotions Sing: If you're happy Reading: Labels and sentences Language: Adjectives (long, short, big, small)

Theme 7: The food we eat Term 2: weeks 6–10

(31) Fruit and vegetables

Vocabulary: Pasting stickers to learn names of fruit and vegetables Speaking: Naming fruit and vegetables

32 Asking at the shop

Vocabulary: Pasting stickers to learn words about groceries Speaking: Play shop with your friend Speaking: May I have ...

33 The food I like

Writing: Tick which food you like Draw a picture of what you like and don't like.

Speaking: I like ... I don't like ... Track and trace



66





60

Term 2: weeks 6-10

34 Our pets

Vocabulary: Paste in stickers to build vocabulary about pets Language: Using 'what?'

Theme 8: Animals

(35) What pets do you have? 70

Speaking: Asking about pets?
Do you like ...? I have a ...
Language: Prepositions
Reading: Labels and sentences



(36) Farm animals

Vocabulary: Paste in stickers to build vocabulary about farm animals Language: Match baby animals to their mothers

(37) Old MacDonald has a farm

Language: I like ... I don't like
Writing: Match animals to what they
produce
Sing: Old MacDonald
Talk about farm animals

38 Wild animals


Vocabulary: Paste in stickers to build vocabulary about wild animals Speaking: Talk about wild animals Reading: Labels and sentences


38 The munchy munchy caterpillar



2


Hello, what's your name?
















This is me ...

Let's write

Write your name. Then clap your name according to the sounds.

TEACHER: Sign

Date

5

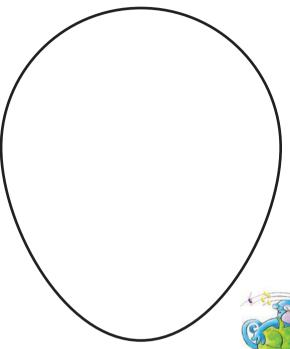


How I look





Draw your face. Show your eyes, nose, mouth, ears and hair.







Write your name.



Two eyes
I have two eyes to see with, I have two feet to run, I have two hands to wave with, And a nose, I have just one. I have two ears to hear with, And one mouth to say "I love you".



Trace and colour the label to show what you are.





 $I\,\mathsf{am}\,\mathsf{a}$






Simon Says...



Do what these children are doing.



TEACHER: Sign

Date

7

•



My birthday






Look at the picture and talk about what you see.









How old are you?

•



Colour the number of candles to show how old you are



Now trace the number to show how old you are.









Say:

I am _____.





When is your birthday?



Please help to write the date.

Teacher

Day:

Month:




6

(

12

Family







(







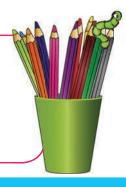
Draw a picture of your family.

This is my family

•



Write your name.













How many sisters do you have?



How many brothers do you have?



Let's talk

Point to each person in your drawing. Tell your friend who is in your picture. Say:



Look at your friend's picture and ask your friend:

Who is this?

This is my mother.

This is my father.

This is my brother.

This is my sister.

This is my grandmother.

This is my friend.

This is me.



Look at the pictures. Ask learners to;

- Point to the father.
- Point to the mother.

15

(

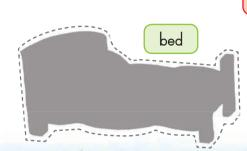


•



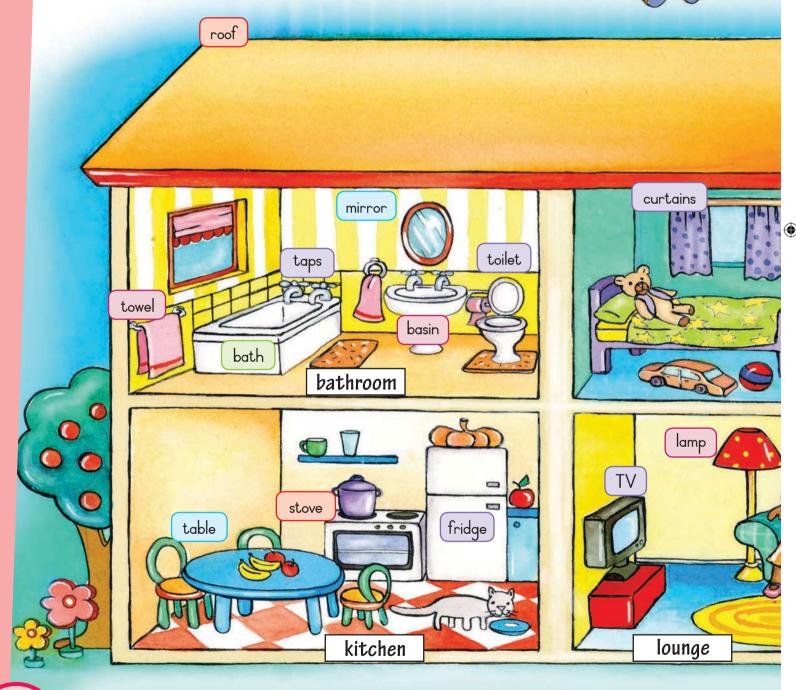


Look at the picture and talk about what you see.





teddy bear





•





(






I wash myself

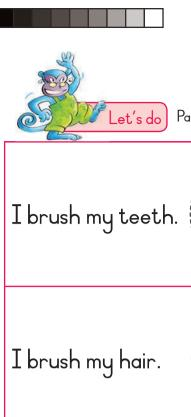


Let's do

Number these pictures in the correct order from I-5 and then tell your friend what is happening in each picture.







Paste the stickers to match these sentences.

I wash my face.





I wash my hands.



I tie my shoes.



I dress.



Let's draw

Draw a picture of how you keep yourself clean.

Your teacher will help you to write a sentence to describe what




(

TEACHER: Sign

Date

THEME 3. Colours and clothes Clothes






•











TEACHER: Sign

Date

25

•



Colours and clothes






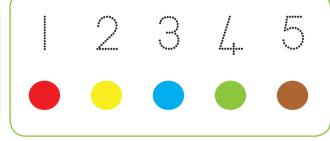
Look at the clothes. Say what they are. Circle the correct number and colour in each row. Then say the name of the number and the colour.




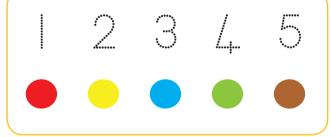
2 blue socks



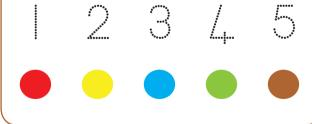
















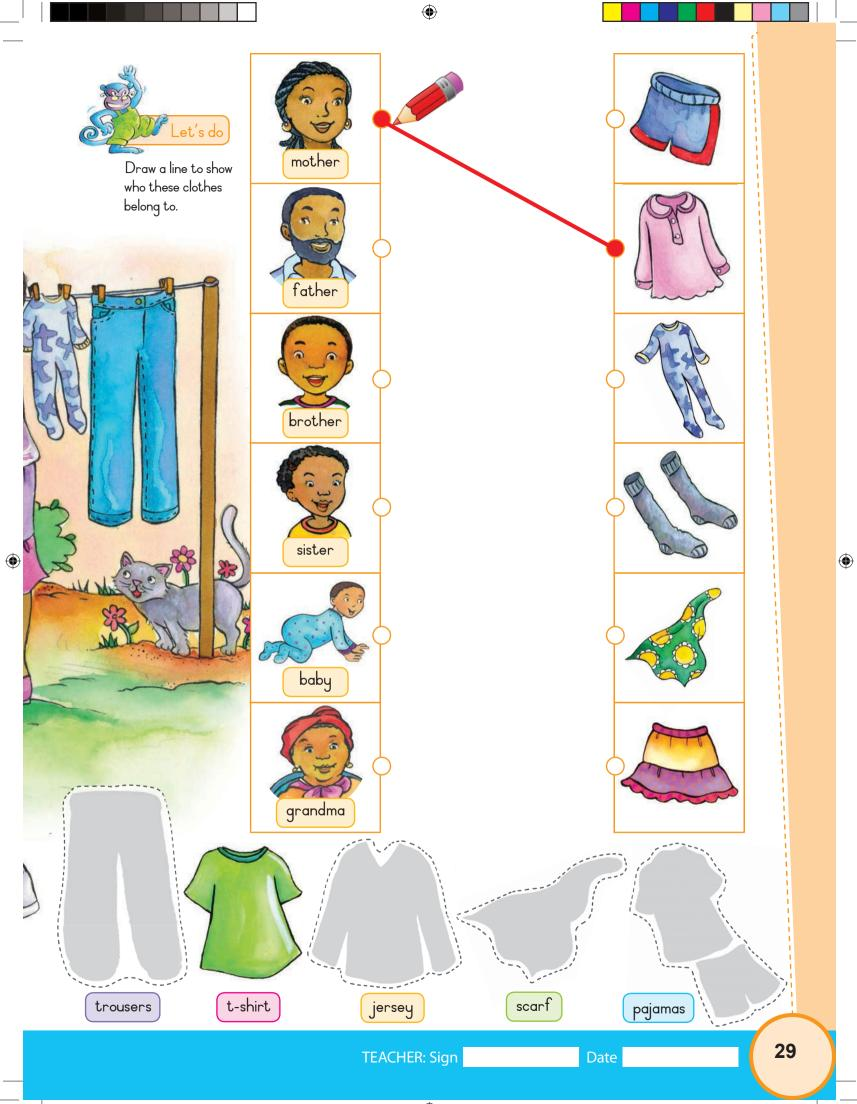




•







Buying clothes

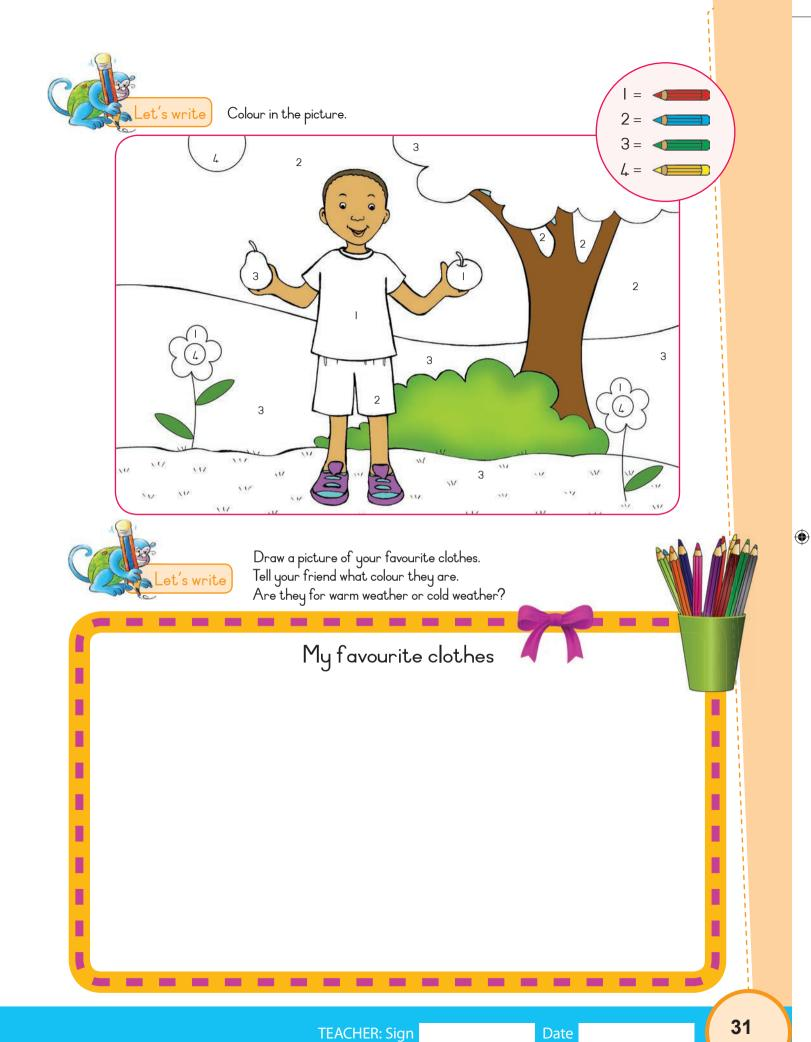
(






•






THEME 4. Me at school Arriving at school







How I get to school





Paste the stickers then point to the pictures and say what they are. Then trace the words.









I come to school by





I come to school by





I come to school by





I come to school by






Ask 5 friends.

How do you come to school?



I come to school by ___





The wheels of the bus go round and round, round and round, round and round.

The wheels of the bus go round and round,
All day long.

The wipers on the bus go swish swish swish, swish swish swish swish swish.

The wipers on the bus go swish swish swish, All day long.

The hooter on the bus goes beep beep, beep beep beep.

The hooter on the bus goes beep beep,

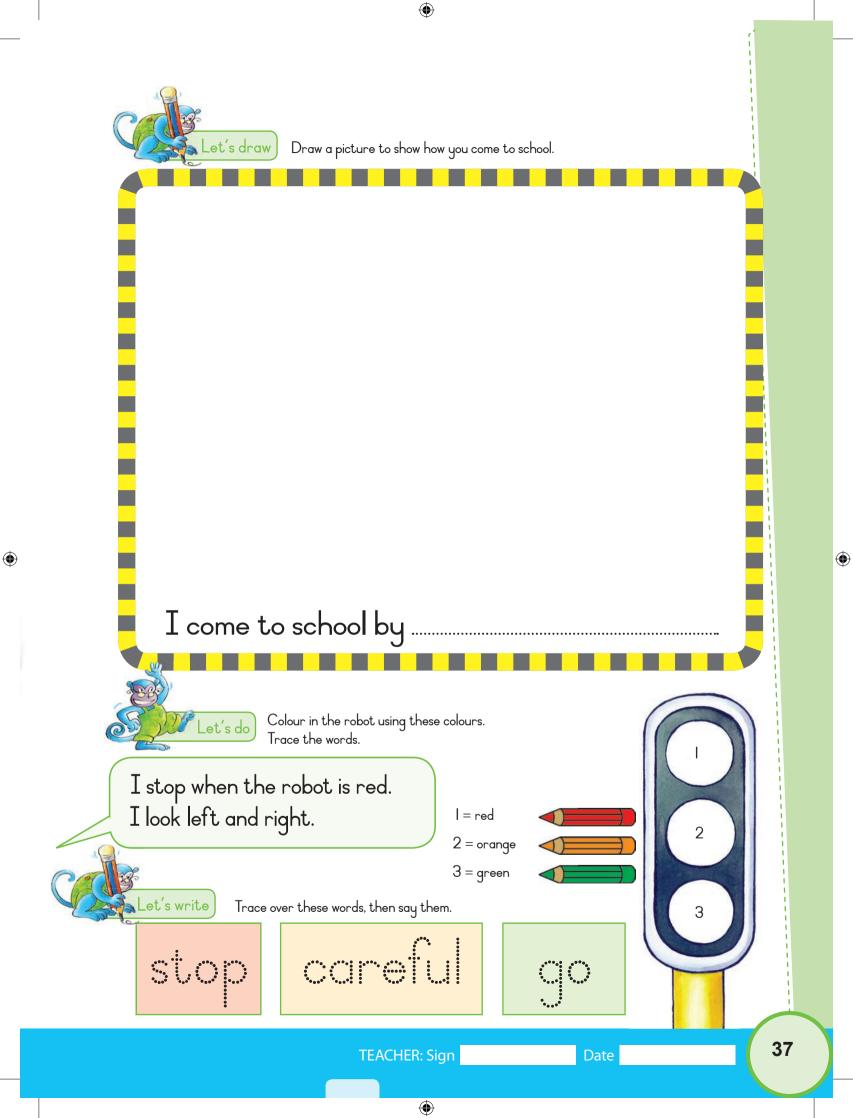
All day long.





Look at the picture and talk about what you see.

Do you ever cross the road on your own?
What must you do before you cross the road?
Where should you cross the road?
When can you cross at the robot?



19

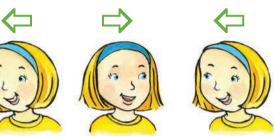
Crossing the road

•



Let's do

Do what Ann is doing.



Look right.

Look left.

Look right again. If the road is clear, you can cross.



What do these road signs tell us?


















(

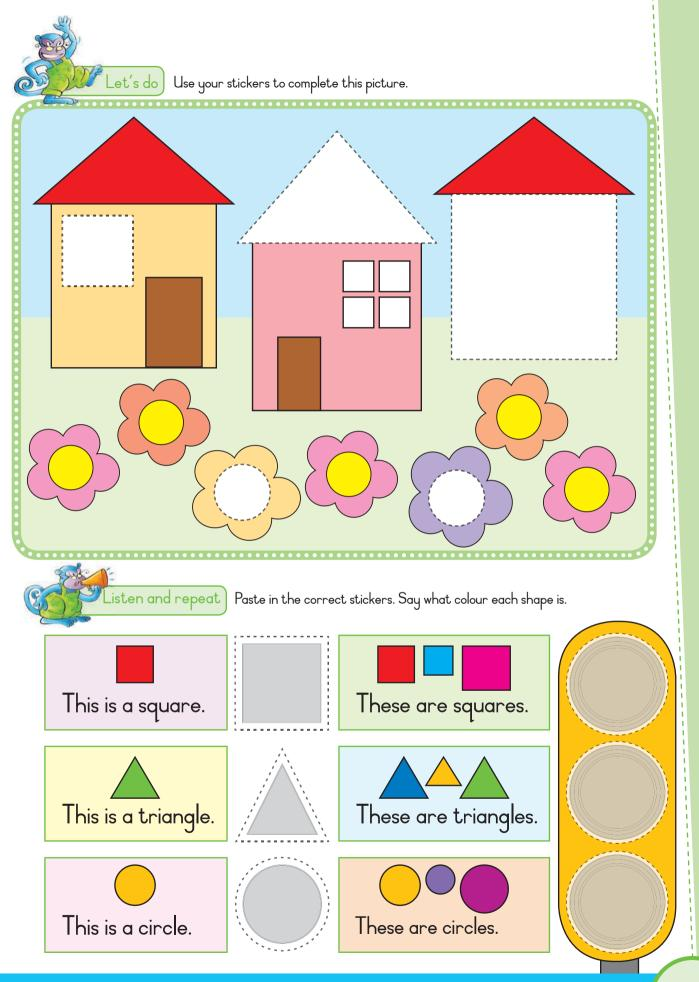


Which signs are round ?

Which are square ?

Which are triangular \wedge ?





TEACHER: Sign

Date

39

Getting ready for school



Tell your friend what is happening in each picture.




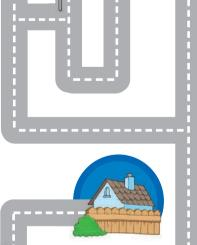






Help each child get home from school.













•





Term 2 – Week 1-5

Look at the picture and talk about what you see. What are the children doing?

reading

What do you do at school?

_et's talk



42



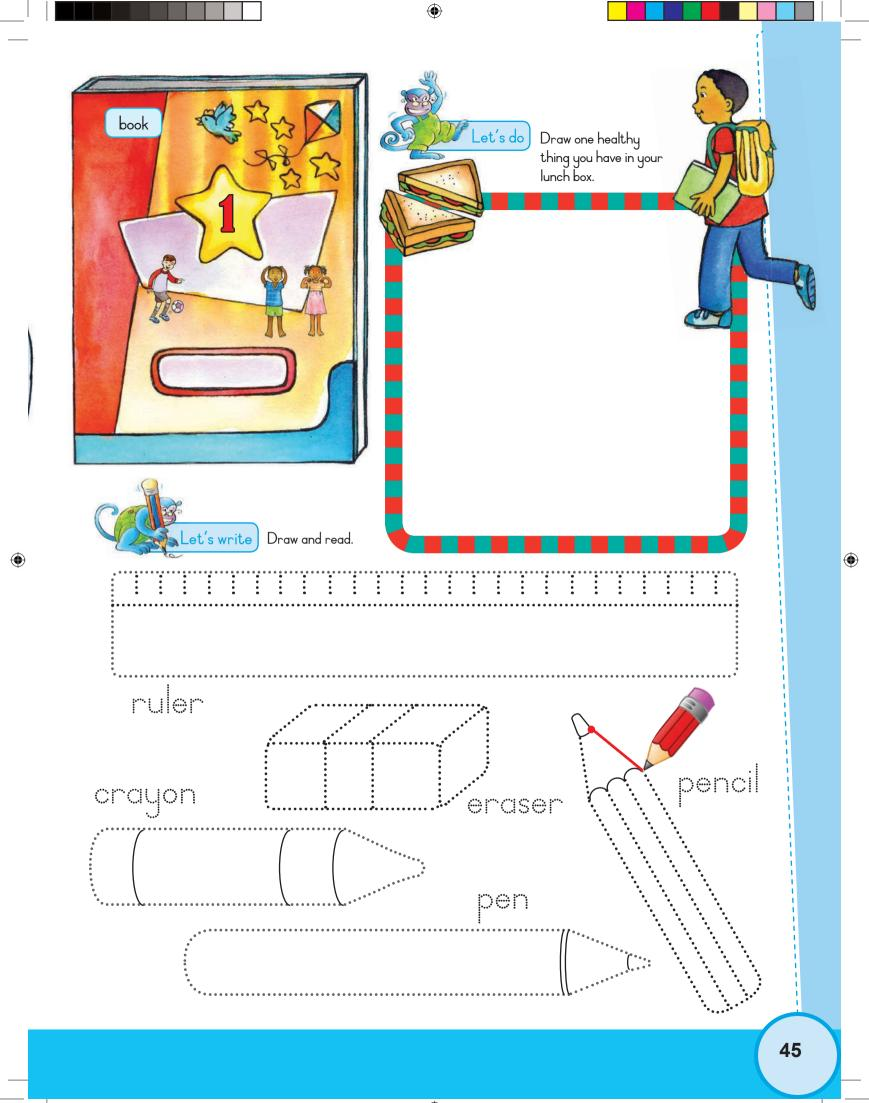


My school bag

•










Jabu's bag








Name all the things that fell out of Jabu's bag.

(



46







This is my pencil. My pencil is red.



This is my book. My book is blue.

This is my ruler. My ruler is yellow.

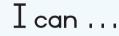








What can you do? Tick what you can do.





I can write my name.

I can cut.


I can draw.


I can paint.


I can read.


Days of the week


















et's write Trace the days and tell your friend what the children are doing each day.









Look at the picture and then talk about what the children do on these days.
On what day do they go to church?
On what day do they play soccer?
On what day do they play netball?
On what day do they go to the library?

What day is today?
What will you do today?
What day was yesterday?
What did you do yesterday?
What day will it be tomorrow?
What will you do tomorrow?



Day and night






Look at the pictures and say what the children are doing in each one. Colour in the sun or the moon to show if it is night or day.

















Draw a picture to show what you will do each day of the week.



Monday

Tuesday

Wednesday

Thursday

Friday

Saturday

Sunday







The games we play



Let's write

Draw a picture of your favourite game.

My favourite game is







I can do it


Tell your friend what these children are doing. Colour in the stars if you can do these activities. Show that you can do them.



55

•











Let's practise





Let's write Cr

Cross the face that has the same meaning as the yellow one(s) given.



























•

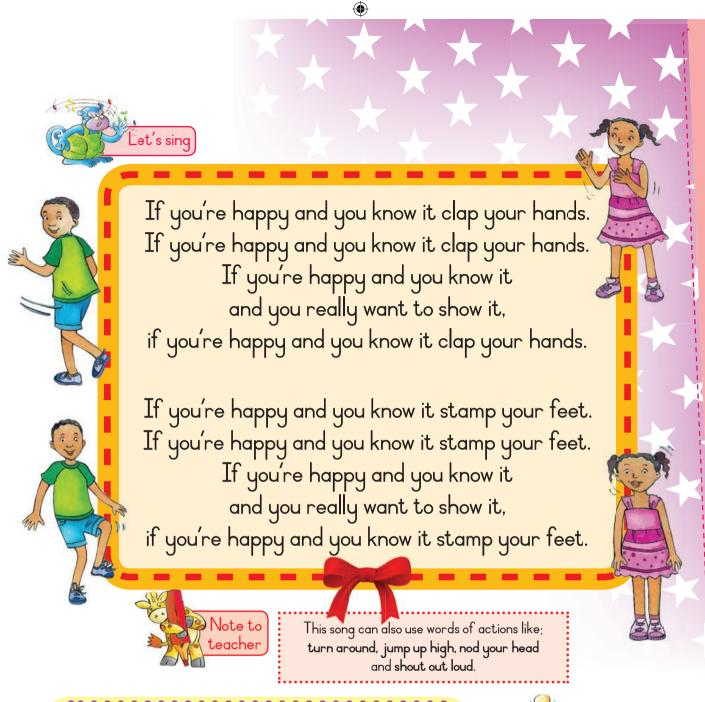






Draw a happy face.





Draw something that makes you happy?



Ask your teacher to help you write a sentence.




Let's practise





Circle the odd one out and then draw a line to the correct word that says what the other things are.











vegetables

Pul

cothes

transport

animals



 $Ask\ 5\ friends.$

How old are you?

What colour do you like?


What animals do you like?



What is your name?




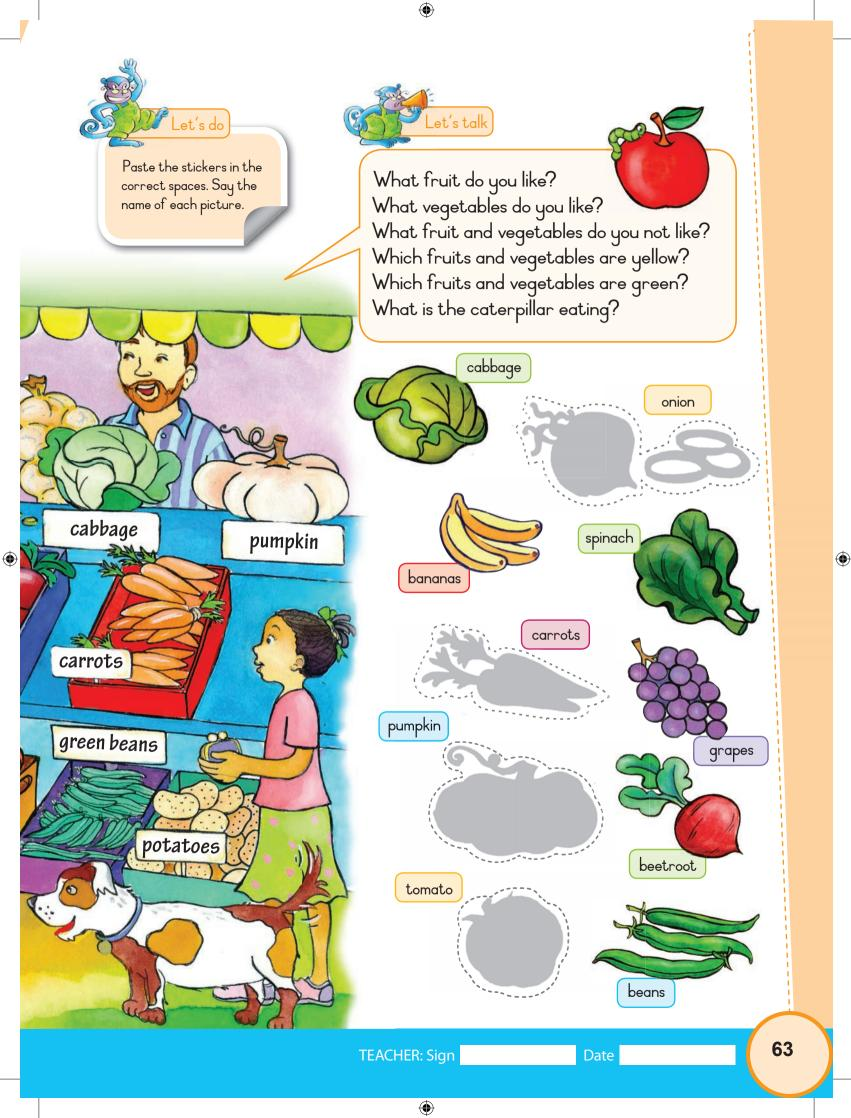





•













(1)



The food I like







Tick the food you like.

I like ...















Tell your friend.



I like _____





I do not like _____







Our pets








What pets do you like?









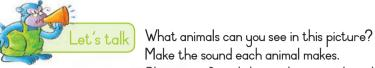
(

•





Farm animals

goat



Show your friend the mother animals and their baby animals.
Point to the picture and say which animals are big and which are small.





Old Mac Donald has a farm







Listen and say) Ask 5 friends what animals they like. Say:



I like cows.

I like horses.


I like sheep.



Trace the words and then draw a line to show what we get from these animals.





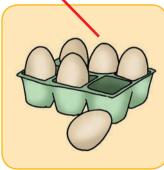





















Old Mac Donald had a farm


Old Mac Donald had a farm, hee hi hee hi ho.

And on the farm he had some cows,
with a moo moo here and a moo moo there,
here a moo, there a moo, everywhere a moo moo.
Old Mac Donald had a farm, hee hi hee hi ho.

Old Mac Donald had a farm, hee hi hee hi ho.

And on the farm he had a dog,
with a woof woof here and a woof woof there,
here a woof, there a woof, everywhere a woof woof.

Old Mac Donald had a farm, hee hi hee hi ho.



•

76



Wild animals





hippopotamus

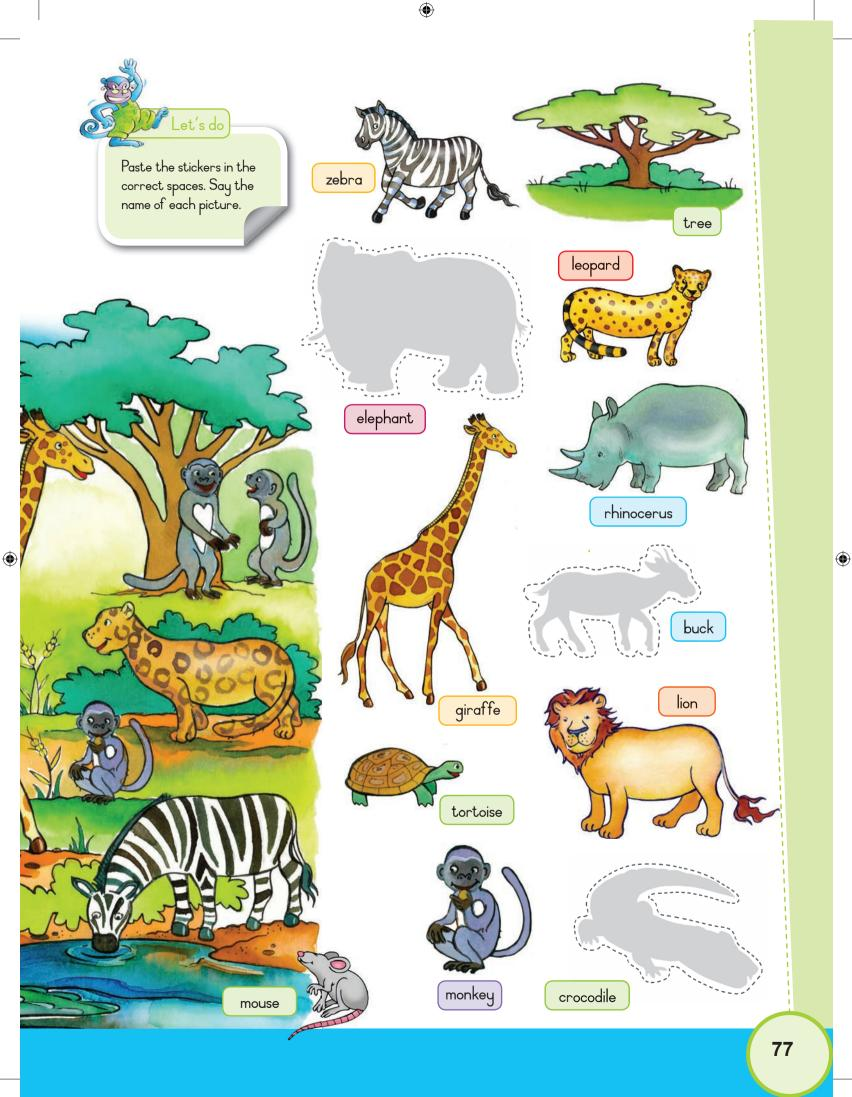


Look at the picture and talk about what you see.
What noises do these animals make?
How many monkeys can you find?
Tell your friend where they are.
Use words like on, in and under.



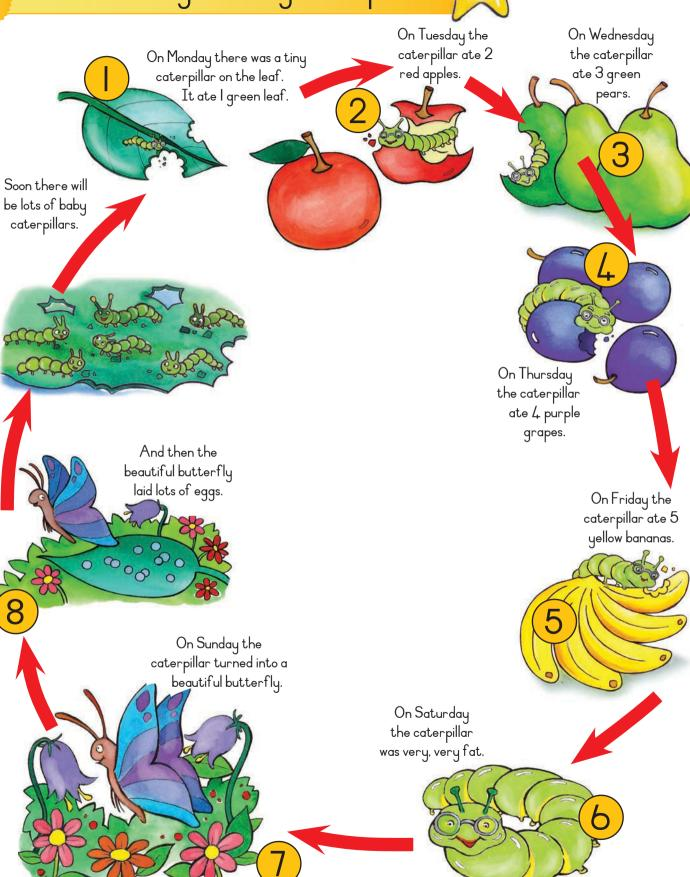






39

The munchy munchy caterpillar



(





