

basic education

Department: Basic Education **REPUBLIC OF SOUTH AFRICA**

NATIONAL SENIOR CERTIFICATE

GRADE 12

CIVIL TECHNOLOGY

......

FEBRUARY/MARCH 2015

MEMORANDUM

MARKS: 200

н

This memorandum consists of 16 pages.

Please turn over

QUESTION 1: CONSTRUCTION, SAFETY AND MATERIAL

- 1.1 He is not wearing earmuffs/ear protection.
 - He is not wearing an overall. J
 - He did not remove loose clothing like the tie. *J*
 - He is not wearing a mask (dust, paint, gas, etc.). J
 - He is not wearing safety glasses.

ANY FOUR OF THE ABOVE OR ANY OTHER ACCEPTABLE ANSWER (4)

- 1.2 1.2.1 A cornice is installed where the walls and ceiling meet. JA skirting is installed where the wall and floor meet. J (2)
 - 1.2.2 A cornice is used as a decorative finish between the ceiling and wall. *J*

A skirting is used to seal the joint between the wall and floor. *J* **OR ANY OTHER ACCEPTABLE ANSWER**

(2)

(2)

- 1.3 1.3.1 It prevents insects penetrating the wood. J Prevents rotting. J I would use treated timber because it makes the wood less susceptible to fungi attack. I would use treated timber because it is durable. Enhances appearance.
 ANY TWO OF THE ABOVE OR ANY OTHER ACCEPTABLE ANSWER
 - 1.3.2 Coal-tar creosote *J* Water-borne preservatives Light Organic Solvent Preservatives – LOSP Oil Varnish Paint

ANY ONE OF THE ABOVE OR ANY OTHER ACCEPTABLE (1)

- 1.4 To hold, bind or join the main bars together. J To resist shear stress. J To prevent the bending of main bars. It prevents concrete from shearing It keeps the bars in place.
 ANY TWO OF THE ABOVE OR ANY OTHER ACCEPTABLE ANSWER (2)
- 1.5 Dampness will enter the wall. J
 Moisture will enter the building horizontal or vertically. J
 A damp musty (damp) smell will prevail in the building.
 Dampness will damage paint on the inside and outside of the wall.
 ANY TWO OF THE ABOVE OR ANY OTHER ACCEPTABLE ANSWER (2)

1.6	Check fo Seal the Apply a p Paint the	racks and blemishes. ✓ r moisture. ✓	
	ANY TH	REE OF THE ABOVE OR ANY OTHER ACCEPTABLE ANSWER	(3)
1.7	1.7.1	Angle-iron /	(1)
	1.7.2	Does not easily bend / Welds well Can easily be joined Malleable Ductile	
		ANY ONE OF THE ABOVE OR ANY OTHER ACCEPTABLE ANSWER	(1)
	1.7.3	Steel roof trusses / Palisades/fences Runners for sliding barriers/gates Supports for fixing objects to walls	
		ANY ONE OF THE ABOVE OR ANY OTHER ACCEPTABLE ANSWER	(1)
1.8	Rungs √ Stiles √ Feet		
	ANY TW	O OF THE ABOVE OR ANY OTHER ACCEPTABLE ANSWER	(2)
1.9	1.9.1	Double casement window ✓	(1)
	1.9.2	A – Window stile/stile ↓ B – Mullion/Muntin ↓ C – Window pane/glass ↓ D – Bottom rail ↓ E – Window sill ↓	(5)
1.10		ing is the brickwork between the trusses/rafters from wall plate level derside of the roof covering. ${\it J}$	(1) [30]

QUESTION 2 ADVANCE CONSTRUCTION AND EQUIPMENT

2.1	2.1.1	Concrete 🗸	(1)
	2.1.2	This part of the block will rest on the reinforced rib ${oldsymbol J}$	(1)
	2.1.3	Reinforcing mesh/steel mesh 🗸	(1)
	2.1.4	 Sprinkle or spray water on the concrete after it has set. J Allow water to pool on the concrete surface. A sealer is also available on the market. Wet sand, hessian, canvas or any other protective covering 	(1)
	2.1.5	Save material cost. / Reduce the weight of the floor / Can be used as a duct for conduits	
		ANY TWO OF THE ABOVE OR ANY OTHER ACCEPTABLE ANSWER	(2)
2.2	2.2.1	Difference in height = $(1,654 - 1,275)$ JJ = 0,379 m or 379 mm J	(3)
	2.2.2	Fall √	(1)
2.3	2.3.1	To mark out on the truss where the batten must be nailed. \emph{l}	(1)
	2.3.2	To line up all the roof trusses. / To level roof trusses.	
		OR ANY OTHER ACCEPTABLE ANSWER	(1)
2.4	their aTheyAvoid	should not be excessively exposed to the sun, as this may influence accuracy (Nylon). $$ should not be tampered with unnecessarily. $$ it from getting wet. /s store in a proper place.	

ANY TWO OF THE ABOVE OR ANY OTHER ACCEPTABLE ANSWER (2)

5 NSC – Memorandum

(5)

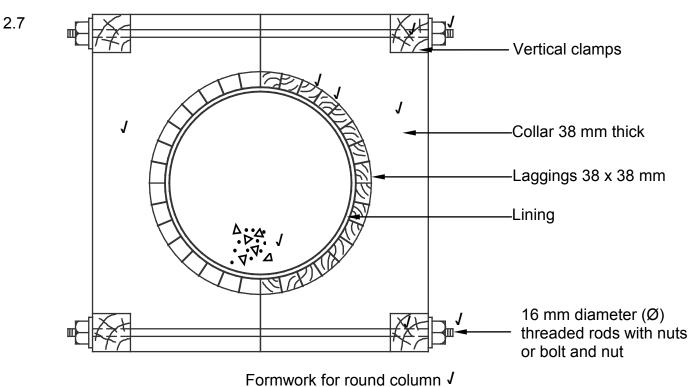
- 2.5 2.5.1
 - A- Cable/steel cable *J*
 - B- Tube/steel casing *J*
 - C- Undisturbed earth/unstable soil/soft soil/soil J
 - D- Drop hammer J
 - E- Plug J
 - 2.5.2



	CRITERIA	MARK ALLOCATION	
	Concrete Symbol	1	
	Extended/Enlarged base (toe)	1	(2)
2.5.3	To hammer in the concrete plug ${m J}$		(1)
2.5.4	It should be removed \checkmark		(1)
2.5.5	When an ordinary foundation cannot be On loose soil/soft soil/unstable soil No bed rock/rock bed available	e used √	
	ANY ONE OF THE ABOVE OR AN ANSWER	NY OTHER ACCEPTABLE	(1)
2.5.6	Auger type pile/hammer-driven pile ${m J}$		(1)
2.5.7	Can be used anywhere even in water Good stability Easy to install Resists stress Can be used in any weather condition	, , ,	
	ANY ONE OF THE ABOVE OR AN ANSWER	NY OTHER ACCEPTABLE	(1)
Tiling is more durable than paint <i>J</i> More cost effective over a period of time <i>J</i> Easy to maintain Enhance appearance			

ANY TWO OF THE ABOVE OR ANY OTHER ACCEPTABLE ANSWER (2)

2.6



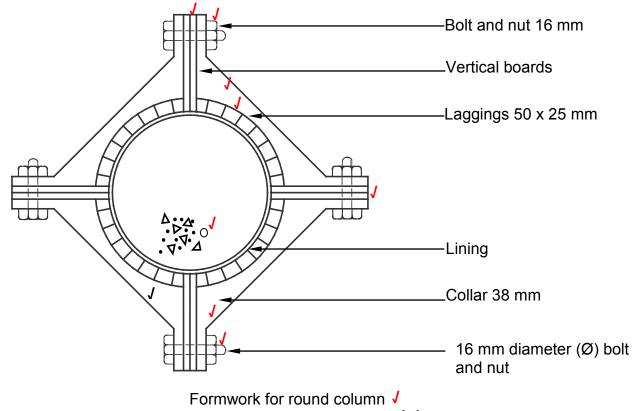
Application of scale $\sqrt{1}$

NOT TO SCALE: USE A MASK TO MARK THIS QUESTION

Assessment Criteria	Marks	Learner mark
Laggings 38 x 38 mm	2	
Vertical clamp/vertical boards	2	
Collars	2	
16 mm bolts/threaded rods and nuts	2	
Symbol for concrete	1	
Application of scale	2	
Title	1	
Total	12	

OR

Copyright reserved



Application of scale J J

NOT TO SCALE: USE A MASK TO MARK THIS QUESTION

Assessment Criteria	Marks	Learner mark
Laggings 38 x 38 mm	2	
Vertical clamp/vertical boards	2	
Collars	2	
16 mm bolts/threaded rods and nuts	2	
Symbol for concrete	1	
Application of scale	2	
Title	1	
Total	12	

[40]

3.5

QUESTION 3: CIVIL SERVICES

3.1 3.1.1 Rain/springs/dams/snow J

ANY ONE OF THE ABOVE OR ANY OTHER ACCEPTABLE ANSWER (1)

- 3.2.1 Copper *J* (1)
- 3.2.2 Capillary joint *J*
- 3.3 Maintenance and repair work is very low. JIt is easy to maintain. JIt produces enough hot water for various households' purposes as long as there is electricity.

ANY TWO OF THE ABOVE OR ANY OTHER ACCEPTABLE ANSWER (2)

3.4 Water inside the geyser is discharged through the drain cock into J the drip tray when the geyser needs to be drained. J

ANY TWO OF THE ABOVE OR ANY OTHER ACCEPTABLE ANSWER

(2)

(1)

The season √ Cloud cover/cloudy weather J The time of day The duration of the sunshine The angle at which the panel is mounted (an angle of 35° to the horizontal is ideal). The height of the panels on the roof for the effective operation of the other parts of the system. The position of the solar panel (facing north for the most sun) Shadow of adjacent double story building/trees The distance of the solar panel to the storage tank

ANY TWO OF THE ABOVE OR ANY OTHER ACCEPTABLE ANSWER (2)

3.6 Solar panel must face north at $\pm 35^{\circ}$ J Circulation pipes must be insulated to avoid heat loss J Solar panels must be SANS approved Must not be installed in a shady area

(2) ANY TWO OF THE ABOVE OR ANY OTHER ACCEPTABLE ANSWER

Civil Tec	hnology	9 NSC – Memorando	um	DBE/Feb.–Mar. 2015	
3.7	3.7.1	Sewage – refers to waste water	and soiled water ${f J}$		(1)
	3.7.2	Soil water – water that carries hu	uman waste.		(1)
3.8	3.8.1	Slope in millimetres from A to B	Slope 1 : 40 = 1 ÷ = 35 m x 0,025 m = 0,875 m = 875 mm √		(2)
		OR			
		Slope in millimetres from A to B	= Distance x Fall = 35 m x 1:40 = 35 x 1 ÷ 40 J = 0,875 m = 875 mm J		
	3.8.2	Invert level at A	∫ J = 1 385 - 875 m ∫ = 510 mm	m	(3)
3.9	A – Gully B – Junc	y trap √ ction 45°√			(2)
3.10	3.10.1 3.10.2 3.10.3	D / C / C /			(1) (1) (1)
3.11		h safer / bles cannot be seen / s not exposed to the weather and c	damage √		

It also looks tidier than loose cables

ANY THREE OF THE ABOVE OR ANY OTHER ACCEPTABLE ANSWER (3)

3.12



(2)

3.13 Channels J
 Sloping hard surfaces J
 Storm water pipes
 Underground channels

ANY TWO OF THE ABOVE OR ANY OTHER ACCEPTABLE ANSWER

(2) **[30]**

(1)

(1)

QUESTION 4: QUANTITIES AND CALCULATIONS AND JOINING

4.1 To attach roof structures to supporting walls **/** To build frames into walls

ANY ONE OF THE ABOVE OR ANY OTHER ACCEPTABLE ANSWER (1)

- 4.2 4.2.1 Galvanized pipes J
 - 4.2.2 PVC pipes √
- 4.3 4.3.1 It is used for rough carpentry work such as fixing fascia-boards, timber battens, metal and other materials to wood. *J*

ANY ONE OF THE ABOVE OR ANY OTHER ACCEPTABLE (1)

4.3.2 It is used to attach hinges to doors \checkmark When the head of the screw is required to be flush to the wood.

ANY ONE OF THE ABOVE OR ANY OTHER ACCEPTABLE (1)

4.4 Gang nails J
 Bolts and nuts J
 Nails

ANY TWO OF THE ABOVE OR ANY OTHER ACCEPTABLE ANSWER (2)

ANSWER SHEET 4.5

Α	В	С	D	
			Centre line: Superstructure	
			2 /10 500 mm = 21 000 mm J	
			2/6000 mm = 12000 mm J	
			= 33 000 mm J	
			<u>Minus 4/ 220</u> = <u>880</u> J	
			= 32 120 mm	
			Centre line = $32,12 \text{ m } \text{/}$	(5)
1/	32,12 🗸		Area of wall for superstructure	
	<u>2,7</u> √	86,72 m²√		(3)
1/	201		Area of Door: = $1,6 \text{ m}^2$	
17	2,0 /	1.6 m ² /		(2)
	<u>0,8</u> √	1,6 m² √		(3)
1/	1,0 🗸			
17	0,6 1	0,6 m²√	Area of Window = 0.6 m^2	(3)
	<u>0,0</u> •	0,0 11 1		(0)
			Total area of wall after deductions	
			$= 86,72 \text{ m}^2 - 1,6 \text{ m}^2 - 0,6 \text{ m}^2 \text{ J} = 84,52 \text{ m}^2 \text{ J}$	(2)
2/	84,52 √			
	<u>50</u> √	8 452 √	8 452 bricks will be needed for the superstructure.	(3)
				(19)
		OR		
1/	84,52			
	<u>100</u>	8 452		

- 4.6 Battens/brandering J
 - Ceiling board/Rhino board/Knotty pine J
 - Cornice *J*
 - Cover strips/Half rounds **J**
 - Wire nails/Panel Pins
 - Clout nails/Drywall screws

ANY FOUR OF THE ABOVE OR ANY OTHER ACCEPTABLE ANSWER

(4) **[30]**

QUESTION 5: APPLIED MECHANICS

5.1 ANSWER SHEET 5.1

Position of centroid from A–A

$$= (A1 \times d) + (A2 \times d) - (A3 \times d)$$

Total area
 $J \qquad J \qquad J$

$$= (2 100 \times 65) + (2 500 \times 25) - (450 \times 10)$$

 $4 150 J$

$$= \frac{136\ 500\ +\ 62\ 500\ -\ 4\ 500\ }{4\ 150}$$

= $\frac{194\ 500\ mm^3}{J}$
4 150 mm² J
= 46,87 mm J

OR

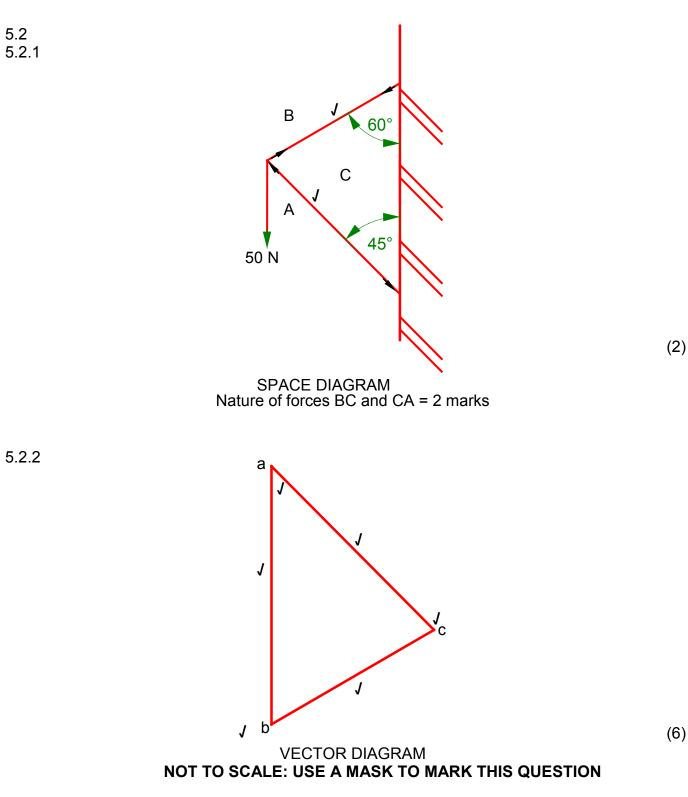
Take moments around A on Y-axis

0	R
~	ĸ

PART	AREA (A)	Y	AREA OF Y (AY)
Rectangle	2 100 mm ²	<u>h</u> = <u>30</u> = 15 mm 2 2 c = 50 + 15 = 65 mm √	136 500 mm ³
Square	2 500 mm²	$\frac{s}{2} = \frac{50}{2} = 25 \text{ mm } \checkmark$	62 500 mm ³
Right-angled triangle	- 450 mm²	$\frac{h}{3} = \frac{30}{3} = 10 \text{ mm } \text{J}$	- 4 500 mm³ √
Σ	4 150 mm² 🖌		194 500 mm³

$$\frac{\sum AY}{\sum A} = \frac{194 \ 500 \ \text{mm}^3 \ \text{J}}{4 \ 150 \ \text{mm}^2 \ \text{J}} = 46,87 \ \text{mm} \ \text{J}$$

(8)



5.2.3

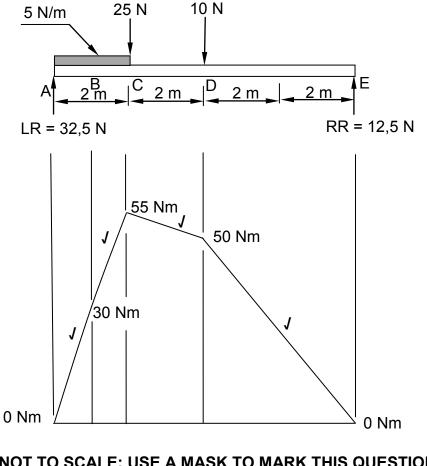
MEMBER	NATURE	FORCE		
BC	Tie √	37 N 🖌		
CA	Strut 🗸	45 N √		
Tolerance of 1 N to either side				

(4)

5.3

- 5.3.1 10 N J (1)
 - 5.3.2 1 m J (1)
 - 5.3.3 SFe (8 m from A) = 32,5 N 10 N 25 N 10 N + 12, 5 N JJJJ = 0 N (4)

5.3.4



NOT TO SCALE: USE A MASK TO MARK THIS QUESTION -1 MARK IF THE WRONG SCALE IS USED

(4) **[30]**

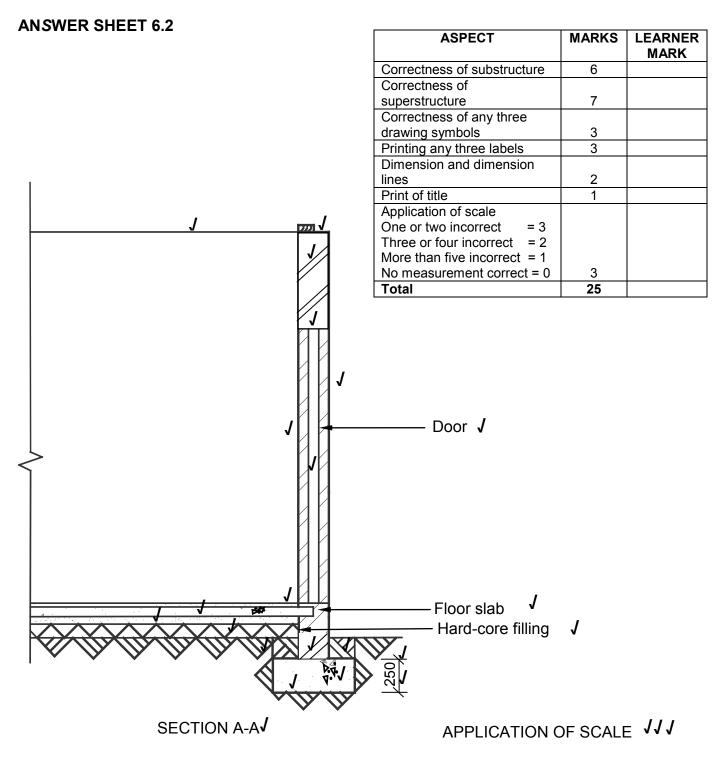
QUESTION 6.1

ANSWER SHEET 6.1

NO.	QUESTIONS	ANSWERS	MARKS
1	Identify number 1 .	Bath	1
2	Calculate the perimeter of the building	29 600 mm/29,6 m	1
3	Identify number 2 .	Wash basin	1
4	Identify number 3 .	Water closet	1
5	Calculate the area of the floor of the bathroom in m ² ?	9 m²	1
6	Identify number 4 .	Wash tub	1
7	Identify number 5 .	Built-in cupboard	1
8	Name the type of roof of the building	Hipped roof	1
9	Identify the electrical symbol at 6 .	Fluorescent light	1
10	Identify the electrical symbol at number 7.	Double pole one way light switch	1
11	Draw the symbol to indicate a sectional view of a face-brick wall.		2
12	Identify number 8.	Light – wall mounted	1
13	Which elevation of the house must be drawn if you want to see the front of the bedroom?	North elevation	1
14	How many doors are indicated on the drawing?	4 doors	1
		Total	15

17 NSC – Memorandum

QUESTION 6.2



NOT TO SCALE: USE A MASK TO MARK THIS QUESTION

[40]

TOTAL: 200